Pump with peripheral impeller



Clean water



Industrial use



PERFORMANCE RANGE

- Flow rate up to **32 l/min** (1.92 m³/h)
- Head up to 38 m

APPLICATION LIMITS

- Manometric suction lift up to 8 m
- Liquid temperature between -10 °C and +90 °C
- Ambient temperature between -10 °C and +50 °C
- Max. working pressure 6 bar
- Continuous service \$1

CONSTRUCTION AND SAFETY STANDARDS

EN 60335-1 IEC 60335-1 CEI 61-150

EN 60034-1 IEC 60034-1 **CEI 2-3**



CERTIFICATIONS

Company with management system certified DNV ISO 9001: QUALITY





INSTALLATION AND USE

Suitable for use with clean water that does not contain abrasive particles and with liquids that are not chemically aggressive towards the materials from which the pump is made.

The hydraulic characteristics of these pumps, coupled with their compactness, makes them suitable for use in industrial applications. Installation needs to be undertaken in well ventilated closed areas or anyway protected from bad weather.

PATENTS - TRADE MARKS - MODELS

- Motor bracket: patent n IT1243605
- Shaft: patent n. 0000275945
- Registered EU Design n. 002146548

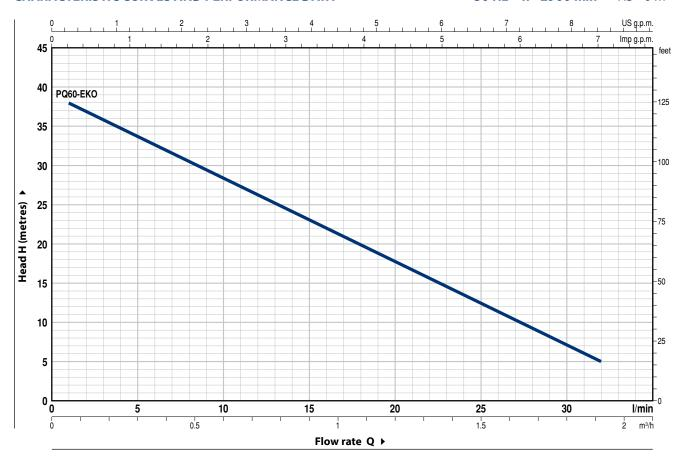
OPTIONS AVAILABLE ON REQUEST

- Special mechanical seal
- EN 10088-3 1.4401 (AISI 316) stainless steel pump shaft
- Other voltages or 60 Hz frequency



CHARACTERISTIC CURVES AND PERFORMANCE DATA

50 Hz n= 2900 min⁻¹ HS= 0 m



МО	DEL	PO	NER (P	2)	m³/h	0	0.06	0.3	0.6	0.9	1.2	1.5	1.8	1.92
Single-phase	Three-phase	kW	HP	•	I/min	0	1	5	10	15	20	25	30	32
PQm 60-EKO	PQ 60-EKO	0.37	0.50	IE3	H metres	39	38	33.5	28.5	23	18	12.5	7	5

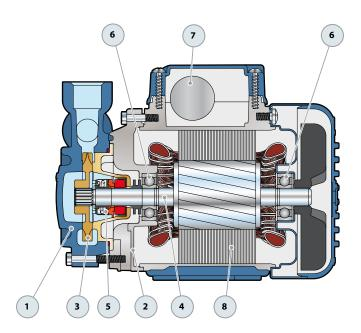
Q = Flow rate **H** = Total manometric head **HS** = Suction height

Tolerance of characteristic curves in compliance with EN ISO 9906 Grade 3B.

▲ Three-phase motor efficiency class (IEC 60034-30-1)

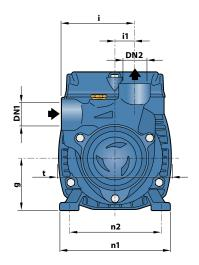


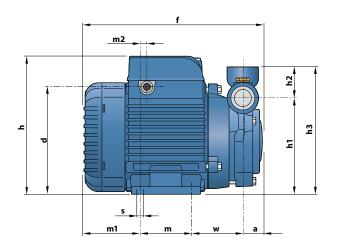
POS.	COMPONENT	CONSTRU	CONSTRUCTION CHARACTERISTICS										
1	PUMP BODY	Cast iron w	Cast iron with threaded ports in compliance with ISO 228/1										
2	MOTOR BRACKET	Aluminium	Aluminium with brass insert (patented), reduces the risk of impeller seizure										
3	IMPELLER	Brass with	Brass with peripheral radial vanes										
4	MOTOR SHAFT	Stainless st	Stainless steel EN 10088-3 - 1.4104										
5	MECHANICAL SEAL	Seal Model	Shaft Diameter	Stationary ring	Materials Rotational ring	Elastomer							
		AR-12	Ø 12 mm	Ceramic	Graphite	NBR							
6	BEARINGS	6201 ZZ /	6201 ZZ										
7	CAPACITOR	Capacitan	ce										
		(230 V or 240	V)	(110 V)									
		10 μF - 450	VL	25 μF - 450 VL									
8	ELECTRIC MOTOR	PQm-EKO PQ-EKO:		se 230 V - 50 Hz with tl e 230/400 V - 50 Hz.	hermal overload p	rotector incorpora	ted into the winding.						
		■ The pur	np is fitted v	with a high performa	ance motor in cla	ss IE3 (IEC 60034-	30-1)						
		Insulation: class FProtection: IP X4											





DIMENSIONS AND WEIGHT





MODEL PORTS			DIMENSIONS mm										kg										
Single-phase	Three-phase	DN1	DN2	a	d	f	g	h	h1	h2	h3	i	i1	m	m1	m2	n1	n2	t	w	s	1~	3~
PQm 60-EKO	PQ 60-EKO	1/2"	1/2"	21	112	191	56	145	101	32.5	133.5	75.5	20	55	62	8	116	94/100	118	53	7	4.8	4.8

ABSORPTION

MODEL	VOLTAGE							
Single-phase	230 V	110 V						
PQm 60-EKO	2.3 A	5.0 A						

MODEL	VOLTAGE						
Three-phase	230 V	400 V					
PQ 60-EKO	2.0 A	1.15 A					